TECHSPEC® LARGE FORMAT TELECENTRIC LENS #62-921 • 182mm WD • 0.28X

Our TECHSPEC® Large Format Telecentric Lenses have been designed to maximize small pixels over a large format area scan sensor or line scan array. These highly telecentric lenses produce unparalleled levels of contrast, yielding maximum image quality with the highest degree of measurement accuracy. Designed with the lowest f/#'s in the industry, these lenses achieve the superior light collection required to solve many of today's applications. A locking iris prevents unintentional lens adjustments in high vibration environments.



Primary Magnification:	0.28X				
Working Distance ¹ :	182mm				
Depth of Field ² :	±6.9mm at f10 (20% @ 20 lp/mm)				
Length:	197.5mm				
Filter Thread:	M132 x 0.75				
Max. Sensor Format:	1"				
Camera Mount:	C-mount				

Telecentricity:	<0.1°			
Distortion:	<0.05%			
Aperture (f/#):	f/6 - f/22, lockable			
Object Space NA:	0.023			
No. of Elements (Groups):	10 (7)			
AR Coating:	425-675nm BBAR			
Weight:	736g			

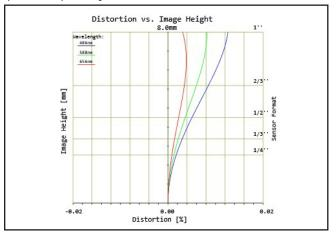
Senso	r Size	1/2.5"	1/2"	1/1.8"	2/3"	Sony 2/3" *]"	1" Sq †	4/3"	28.7mm**
Field of	View ³	20.6mm	23.1mm	26.0mm	31.8mm	30.5mm	46.2mm	40.6mm	NA	NA

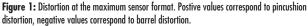
1. From front of housing 2. Image space MTF contrast 3. Horizontal FOV on standard 4:3 sensor format Specifications subject to change

*6:5 aspect ratio

† 1:1 aspect ratio

**Linear Array





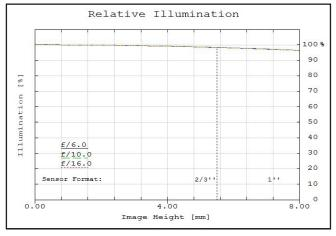


Figure 2: Relative illumination (center to corner)

In both plots, field points corresponding to the image circle of common sensor formats are included. Plots represent theoretical values from lens design software. Actual lens performance varies due to manufacturing tolerances.



TECHSPEC® LARGE FORMAT TELECENTRIC LENS #62-921 • 182mm WD • 0.28X

MTF & DOF: f/6.0 WD: 182mm

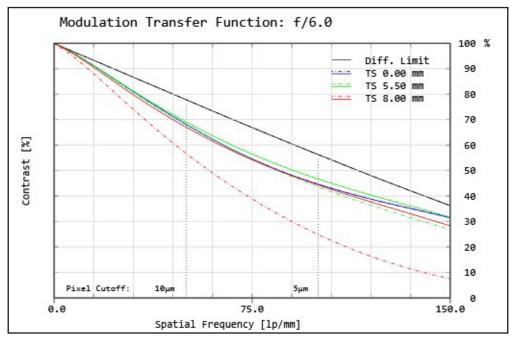


Figure 3: Image space polychromatic diffraction FFT Modulation Transfer Function (MTF) for $\lambda = 486$ nm to 656nm. Included are Tangential and Sagittal values for field points on center, at 70% of full field and at the maximum sensor format. Solid black line indicates diffraction limit determined by f/#-defined aperture. Frequencies corresponding to the Nyquist resolution limit of pixel sizes are indicated.

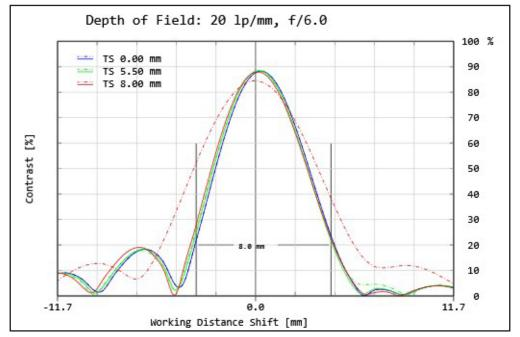


Figure 4: Polychromatic diffraction through-focus MTF at 20 linepairs/mm (image space). Contrast is plotted to two times the focus distance. Note object spatial frequency changes with working distance.

Plots represent theoretical values from lens design software. Actual lens performance varies due to manufacturing tolerances.



TECHSPEC® LARGE FORMAT TELECENTRIC LENS #62-921 • 182mm WD • 0.28X

MTF & DOF: f/10.0 WD: 182mm

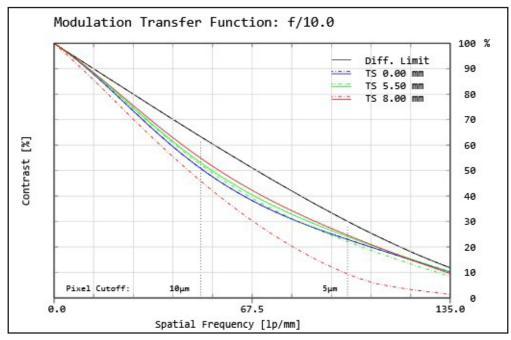


Figure 5: Image space polychromatic diffraction FFT Modulation Transfer Function (MTF) for $\lambda = 486$ nm to 656nm. Included are Tangential and Sagittal values for field points on center, at 70% of full field and at the maximum sensor format. Solid black line indicates diffraction limit determined by f/#defined aperture. Frequencies corresponding to the Nyquist resolution limit of pixel sizes are indicated.

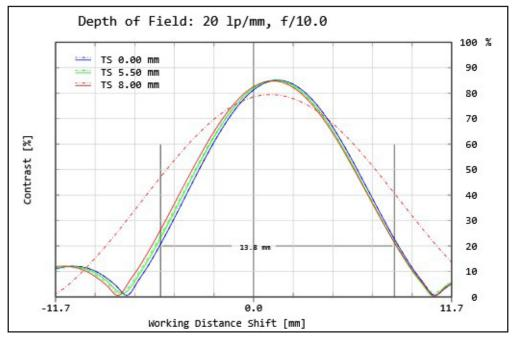


Figure 6: Polychromatic diffraction through-focus MTF at 20 linepairs/mm (image space). Contrast is plotted to two times the focus distance. Note object spatial frequency changes with working distance.

Plots represent theoretical values from lens design software. Actual lens performance varies due to manufacturing tolerances.

