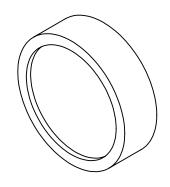
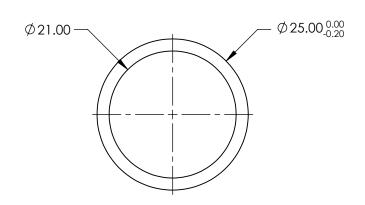
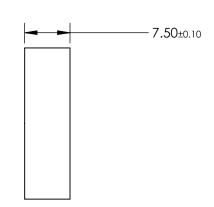

## FOR INFORMATION ONLY: DO NOT MANUFACTURE PARTS TO THIS DRAWING









BANDPASS F	FILTER
------------	--------

	VALUE	
OPTICAL DENSITY	≥3.0	
CENTER WAVELENGTH (CWL)	405 ±2 nm	
FULL WIDTH HALF MAX (FWHM)	10 ±2 nm	
MINIMUM TRANSMISSION	≥40 %	
BLOCKING	200 1200	
SURFACE QUALITY		
CONSTRUCTION	MOUNTED IN BLACK ANODIZED RING	
COATING TYPE	IG TYPE TRADITIONAL COATED	

SPECIFICATIONS SUBJECT TO CHANGE WITHOUT NOTICE DIMENSIONS ARE FOR REFERENCE ONLY



THIRD ANGLE PROJECTION	$\phi \Box$	TITLE	Ø25mm, 405nm x 10nm, MOUNTEE BANDPASS FILTER	)
ALL DIMS IN	mm	DWG NO	65678	SHEET 1 OF 1