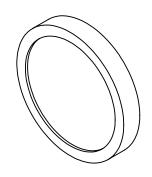
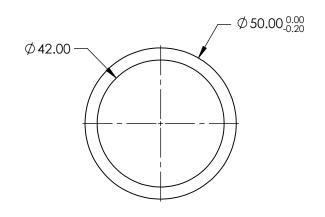
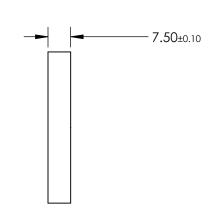

FOR INFORMATION ONLY: DO NOT MANUFACTURE PARTS TO THIS DRAWING









BANDPASS FILTER

Di li IDI i loo I ILILI		
	VALUE	
OPTICAL DENSITY	≥3.0	
CENTER WAVELENGTH (CWL)	510 ±2 nm	
FULL WIDTH HALF MAX (FWHM)	10 ±2 nm	
MINIMUM TRANSMISSION	≥45 %	
BLOCKING	200 - 1200nm	
SURFACE QUALITY	80-50	
CONSTRUCTION	MOUNTED IN BLACK ANODIZED RING	
COATING TYPE	TRADITIONAL COATED	

SPECIFICATIONS SUBJECT TO CHANGE WITHOUT NOTICE DIMENSIONS ARE FOR REFERENCE ONLY

THIRD ANGLE PROJECTION		TITLE	Ø50mm, 510nm x 10nm, MOUNTED BANDPASS FILTER	
ALL DIMS IN	mm	DWG NO	87001	SHEET 1 OF 1