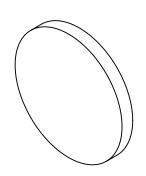
- 1. SUBSTRATE
- 2. SURFACE S2 TO BE PARALLEL WITH SURFACE S1 TO WITHIN 5 arcsec
- COATING (APPLY ACROSS COATING APERTURE) S1: HARD DIELECTRIC SPUTTERED T(avg): ≥91% FROM 408 - 1650nm @ 0° AOI T(avg): ≤0.01% FROM 200 - 390nm @ 0° AOI T(abs): =50% FOR 400±4nm @ 0° AOI

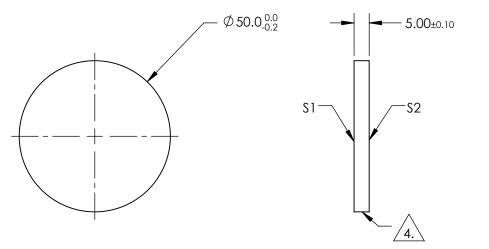
S2:SINGLE LAYER MgF2

4. FINE GRIND SURFACE

- 5. POWER, IRREGULARITY, AND SURFACE QUALITY SPECIFICATIONS APPLY ACROSS CLEAR APERTURE
- 6. TRANSMITTED WAVEFRONT DISTORTION, RMS: ≤λ/4 @ 633nm
- 7. ROHS COMPLIANT







6

LONGPASS FILTER

Т

	-				Edmund Optic	C ®
REV A	S1	S2				5
SHAPE	PLANO	PLANO			Ø50mm, 400nm, HIGH PERFORMAN	∩F
SURFACE QUALITY	40-20	40-20		TITLE	LONGPASS FILTER	
CLEAR APERTURE	>80%	>80%				CULLET
BEVEL	PROTECTIVE AS NEEDED	PROTECTIVE AS NEEDED	ALL DIMS IN mm	DWG NO	84754	Sheet 1 Of 1

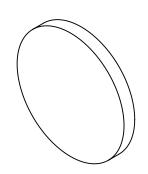
- 1. SUBSTRATE
- 2. SURFACE S2 TO BE PARALLEL WITH SURFACE S1 TO WITHIN 5 arcsec
- COATING (APPLY ACROSS COATING APERTURE) S1: HARD DIELECTRIC SPUTTERED T(avg): ≥91% FROM 458 - 1650nm @ 0° AOI T(avg): ≤0.01% FROM 200 - 440nm @ 0° AOI T(abs): =50% FOR 450±4.5nm @ 0° AOI

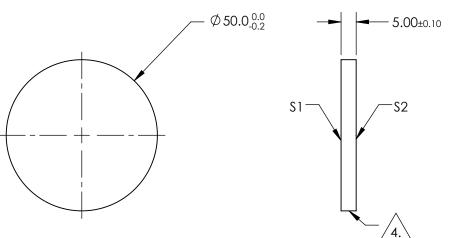
S2:SINGLE LAYER MgF2

4. FINE GRIND SURFACE

- 5. POWER, IRREGULARITY, AND SURFACE QUALITY SPECIFICATIONS APPLY ACROSS CLEAR APERTURE
- 6. TRANSMITTED WAVEFRONT DISTORTION, RMS: ≤λ/4 @ 633nm
- 7. ROHS COMPLIANT







Т

LONGPASS FILTER			_		Edmund Optic	۲ R
REV A	S1	S2				<i>,</i> 3
SHAPE	PLANO	PLANO			Ø50mm, 450nm, HIGH PERFORMAN	CF
SURFACE QUALITY	40-20	40-20	THIRD ANGLE	TITLE	LONGPASS FILTER	
CLEAR APERTURE	>80%	>80%				CULLET
BEVEL	PROTECTIVE AS NEEDED	PROTECTIVE AS NEEDED	ALL DIMS IN mm	DWG NO	84755	SHEET 1 OF 1


- 1. SUBSTRATE
- 2. SURFACE S2 TO BE PARALLEL WITH SURFACE S1 TO WITHIN 5 arcsec
- COATING (APPLY ACROSS COATING APERTURE) S1: HARD DIELECTRIC SPUTTERED T(avg): ≥91% FROM 508 - 1650nm @ 0° AOI T(avg): ≤0.01% FROM 200 - 490nm @ 0° AOI T(abs): =50% FOR 500±5nm @ 0° AOI

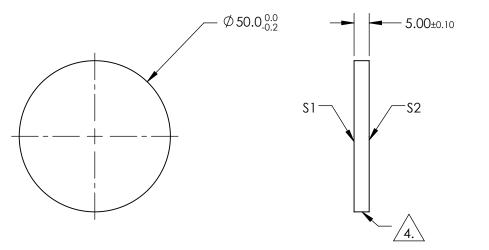
S2:SINGLE LAYER MgF2

4. FINE GRIND SURFACE

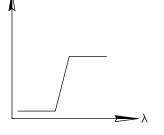
- 5. POWER, IRREGULARITY, AND SURFACE QUALITY SPECIFICATIONS APPLY ACROSS CLEAR APERTURE
- 6. TRANSMITTED WAVEFRONT DISTORTION, RMS: ≤λ/4 @ 633nm
- 7. ROHS COMPLIANT







6



LONGPASS FILTER

Т

LONGINGSTIELER					Edmund Optic	C®
REV A	S1	S2				_້ ວ
SHAPE	PLANO	PLANO			Ø50mm, 500nm, HIGH PERFORMANC	?Е
SURFACE QUALITY	40-20	40-20	THIRD ANGLE	TITLE	LONGPASS FILTER	
CLEAR APERTURE	>80%	>80%				
BEVEL	PROTECTIVE AS NEEDED	PROTECTIVE AS NEEDED	ALL DIMS IN mm	DWG NO	84756	Sheet 1 Of 1


- 1. SUBSTRATE
- 2. SURFACE S2 TO BE PARALLEL WITH SURFACE S1 TO WITHIN 5 arcsec
- COATING (APPLY ACROSS COATING APERTURE) S1: HARD DIELECTRIC SPUTTERED T(avg): ≥91% FROM 560 - 1650nm @ 0° AOI T(avg): ≤0.01% FROM 200 - 539nm @ 0° AOI T(abs): =50% FOR 550±5.5nm @ 0° AOI


S2:SINGLE LAYER MgF2

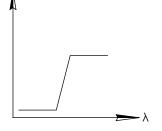
4. FINE GRIND SURFACE

- 5. POWER, IRREGULARITY, AND SURFACE QUALITY SPECIFICATIONS APPLY ACROSS CLEAR APERTURE
- 6. TRANSMITTED WAVEFRONT DISTORTION, RMS: ≤λ/4 @ 633nm
- 7. ROHS COMPLIANT









Т

LONGPASS FILTER			_			Edmund Optic	с®
REV A	S1	S2					5
SHAPE	PLANO	PLANO				Ø50mm, 550nm, HIGH PERFORMANCE LONGPASS FILTER	
SURFACE QUALITY	40-20	40-20			TITLE		
CLEAR APERTURE	>80%	>80%					
BEVEL	PROTECTIVE AS NEEDED	PROTECTIVE AS NEEDED	ALL DIMS IN	mm	DWG NO	84757	SHEET 1 OF 1

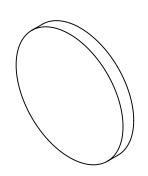
- 1. SUBSTRATE
- 2. SURFACE S2 TO BE PARALLEL WITH SURFACE S1 TO WITHIN 5 arcsec
- COATING (APPLY ACROSS COATING APERTURE) S1: HARD DIELECTRIC SPUTTERED T(avg): ≥91% FROM 610 - 1650nm @ 0° AOI T(avg): ≤0.01% FROM 200 - 588nm @ 0° AOI T(abs): =50% FOR 600±6nm @ 0° AOI

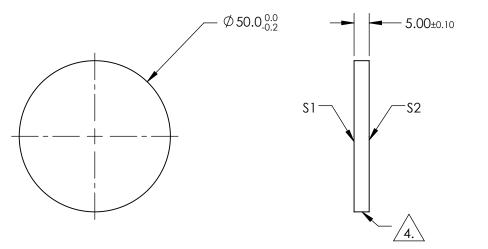
S2:SINGLE LAYER MgF2

4. FINE GRIND SURFACE

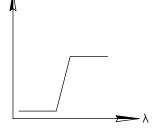
- 5. POWER, IRREGULARITY, AND SURFACE QUALITY SPECIFICATIONS APPLY ACROSS CLEAR APERTURE
- 6. TRANSMITTED WAVEFRONT DISTORTION, RMS: ≤λ/4 @ 633nm
- 7. ROHS COMPLIANT







6



LONGPASS FILTER

Т

			_		Edmund Optic	C ®
REV A	S1	\$2				5
SHAPE	PLANO	PLANO			Ø50mm, 600nm, HIGH PERFORMANC	^F
SURFACE QUALITY	40-20	40-20	THIRD ANGLE	TITLE	LONGPASS FILTER	
CLEAR APERTURE	>80%	>80%				CLIEFT
BEVEL	PROTECTIVE AS NEEDED	PROTECTIVE AS NEEDED	ALL DIMS IN mm	DWG NO	84758	Sheet 1 Of 1


- 1. SUBSTRATE
- 2. SURFACE S2 TO BE PARALLEL WITH SURFACE S1 TO WITHIN 5 arcsec
- COATING (APPLY ACROSS COATING APERTURE) S1: HARD DIELECTRIC SPUTTERED T(avg): ≥91% FROM 660 - 1650nm @ 0° AOI T(avg): ≤0.01% FROM 200 - 637nm @ 0° AOI T(abs): =50% FOR 650±6.5nm @ 0° AOI

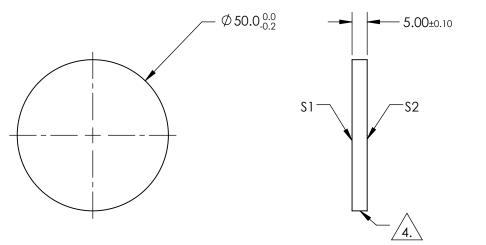
S2:SINGLE LAYER MgF2

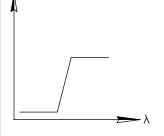
4. FINE GRIND SURFACE

- 5. POWER, IRREGULARITY, AND SURFACE QUALITY SPECIFICATIONS APPLY ACROSS CLEAR APERTURE
- 6. TRANSMITTED WAVEFRONT DISTORTION, RMS: ≤λ/4 @ 633nm
- 7. ROHS COMPLIANT









Т

LONGPASS FILTER			_			Edmund Optics [®]
REV A	S1	S2				
SHAPE	PLANO	PLANO				Ø50mm, 650nm, HIGH PERFORMANCE
SURFACE QUALITY	40-20	40-20	THIRD ANGLE		TITLE	LONGPASS FILTER
CLEAR APERTURE	>80%	>80%		1		
BEVEL	PROTECTIVE AS NEEDED	PROTECTIVE AS NEEDED	ALL DIMS IN	mm	DWG NO	84759 SHEET 1 OF 1


- 1. SUBSTRATE
- 2. SURFACE S2 TO BE PARALLEL WITH SURFACE S1 TO WITHIN 5 arcsec
- COATING (APPLY ACROSS COATING APERTURE) S1: HARD DIELECTRIC SPUTTERED T(avg): ≥91% FROM 710 - 1650nm @ 0° AOI T(avg): ≤0.01% FROM 200 - 686nm @ 0° AOI T(abs): =50% FOR 700±7nm @ 0° AOI


S2:SINGLE LAYER MgF2

4. FINE GRIND SURFACE


- 5. POWER, IRREGULARITY, AND SURFACE QUALITY SPECIFICATIONS APPLY ACROSS CLEAR APERTURE
- 6. TRANSMITTED WAVEFRONT DISTORTION, RMS: ≤λ/4 @ 633nm
- 7. ROHS COMPLIANT







6



LONGPASS FILTER

Т

LONGINGSTILLER					Edmund Optic	C®
REV A	S1	S2				_້ ວ
SHAPE	PLANO	PLANO			Ø50mm, 700nm, HIGH PERFORMANC	?Е
SURFACE QUALITY	40-20	40-20	THIRD ANGLE	TITLE	LONGPASS FILTER	
CLEAR APERTURE	>80%	>80%				
BEVEL	PROTECTIVE AS NEEDED	PROTECTIVE AS NEEDED	ALL DIMS IN mm	DWG NO	84760	Sheet 1 Of 1